

KB12180 12V 18Ah(20hr)

The rechargeable batteries are lead-lead dioxide systems. The dilute sulfuric acid electrolyte is absorbed by separators and plates and thus immobilized. Should the battery be accidentally overcharged producing hydrogen and oxygen, special one-way valves allow the gases to escape thus avoiding excessive pressure build-up. Otherwise, the battery is completely sealed and is, therefore, maintenance-free, leak proof and usable in any position.



Battery Construction

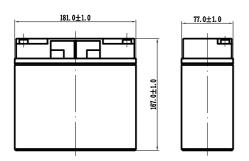
	Component	Positive plate	Negative plate	Container	Cover	Safety valve	Terminal	Separator	Electrolyte
ı	Raw material	Lead dioxide	Lead	ABS	ABS	Rubber	Copper	Fiberglass	Sulfuric acid

General Features

- Absorbent Glass Mat (AGM) technology for efficient gas recombination of up to 99% and freedom from electrolyte maintenance or water adding.
- Not restricted for air transport-complies with IATA/ICAO Special Provision A67.
- UL-recognized component.
- Can be mounted in any orientation.
- Computer designed lead, calcium tin alloy grid for high power density.
- Long service life, float or cyclic applications.
- Maintenance-free operation.
- · Low self discharge.

Dimensions and Weight

Length(mm / inch)	181 / 7.13
Width(mm / inch)	77 / 3.03
Height(mm / inch)	167 / 6.57
Total Height(mm / inch)	167 / 6.57
Approx. Weight(Kg / lbs)	5.5 / 12.1







Performance Characteristics

Nominal Voltage	12V
Number of cell	6
Design Life	10 years
Nominal Capacity 77°F(25°C)	
20 hour rate (0.90A, 10.5V)	18Ah
10 hour rate (1.78A, 10.5V)	17.8Ah
5 hour rate (3.19A, 10.5V)	15.95Ah
1 hour rate (12.7A, 9.6V)	12.7Ah
Internal Resistance	
Fully Charged battery 77°F(25°C)	16mOhms
Self-Discharge	

3% of capacity declined per month at 20°C(average)

Operating Temperature Range

Discharge -20~60°C Charge -10~60°C Storage -20~60°C Max. Discharge Current 77°F(25°C) 225A(5s) **Short Circuit Current** 850A Charge Methods: Constant Voltage Charge 77°F(25°C) 2.30-2.35VPC Cycle use Maximum charging current 6.8A Temperature compensation -30mV/oC

Standby use 2.23-2.27VPC
Temperature compensation -20mV/°C

Discharge Constant Current (Amperes at 77°F25°C)

End Point Volts/Cell	5min	10min	15min	30min	1h	3h	5h	10h	20h
1.60V	70.9	48.0	38.1	21.2	12.7	4.85	3.38	1.88	0.96
1.65V	68.7	46.8	37.2	20.7	12.4	4.77	3.31	1.85	0.95
1.70V	66.3	45.6	36.2	20.2	12.3	4.69	3.25	1.82	0.94
1.75V	63.6	44.4	35.3	19.7	12.1	4.61	3.19	1.78	0.90
1.80V	60.8	43.2	34.3	19.3	11.9	4.53	3.10	1.75	0.89

Discharge Constant Power (Watts at 77°F25°C)

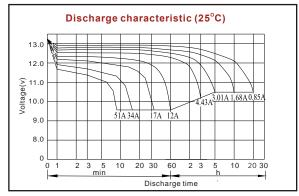
End Point Volts/Cell	5min	10min	15min	30min	1h	3h	5h	10h
1.60V	135	86.1	69.3	39.4	24.1	9.3	6.28	3.58
1.65V	131	84.6	68.1	38.9	23.9	9.2	6.21	3.54
1.70V	126	83.2	67.0	38.3	23.6	9.1	6.13	3.51
1.75V	122	81.7	65.8	37.7	23.4	9.1	6.05	3.47
1.80V	117	80.2	64.6	37.2	23.2	9.0	6.04	3.43

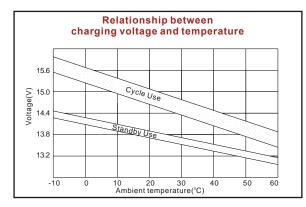
(Note)The above characteristics data are average values obtained within three charge/discharge cycles not the mimimum values.

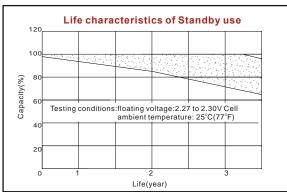


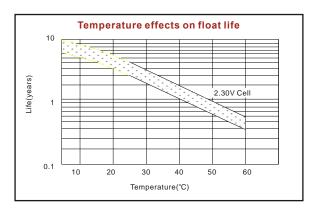
12V18Ah



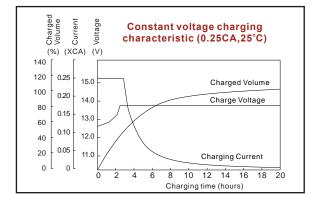


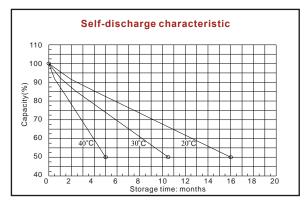


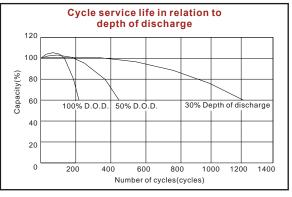


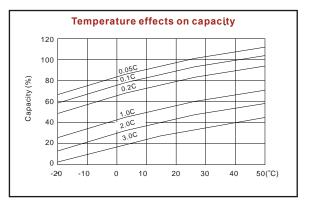
















page 2 of 2



